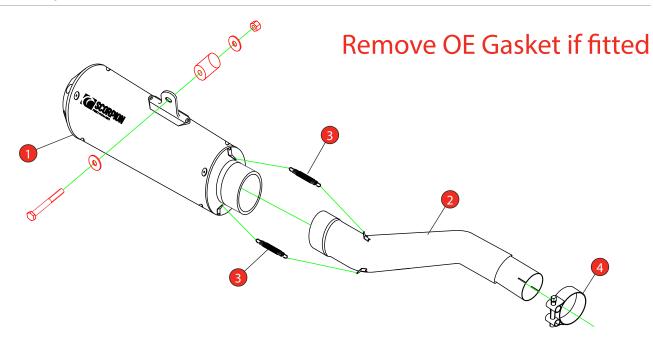






Bike	Honda CMX500 (Rebel)	Part No.	PHA-197
Year	2020-Current	Fit Kit	Z039.10666
Notes	Where not supplied use original fittings.	dB Killer	SCEXDBK47 - (TYPE PB)

Estimated Fitting Time: 60 Minutes



NO.	PART NO.	DESCRIPTION	QTY	
1	PSC478	Red Power Silencer	1	
2	CP1158	Connecting Pipe	1	
Fit Ki	Fit Kit - Z039.10666			
3	Z028.10030	Scorpion Jacket Spring	2	
4	Z016.10008	43-47mm Band Clamp	1	

CLASSIFICATION	Closed Circuit Product
HOMOLOGATED	NO
DATE	01/08/2022
ISSUE	00
AUTHORISED	S Shipley









Bike	Honda CMX500 (Rebel)	Part No.	PHA-197
Year	2020-Current	Fit Kit	Z039.10666
Notes	Where not supplied use original fittings.	dB Killer	SCEXDBK47 - (TYPE PB)





- A) Start by loosening the clamp between the OE rear silencer and the OE centre section.
- B) Next move onto the upper mounting bolt. This has a nut on the back that you will need to hold with a spanner as you undo the bolt.
- C) Support the weight of the silencer and remove the bolt.
- D) Carefully remove the silencer from the bike.
- E+F) The gasket should stay with the silencer, if it doesn't you should remove it from the pipe as it is not needed when fitting the Scorpion Slip-on system.
- G) Place the clamp over the end of the connecting pipe and slide the connecting pipe onto the original system.
- H) Slide the Scorpion silencer onto the connecting pipe.



























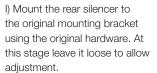


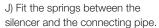


Bike	Honda CMX500 (Rebel)	Part No.	PHA-197
Year	2020-Current	Fit Kit	Z039.10666
Notes	Where not supplied use original fittings.	dB Killer	SCEXDBK47 - (TYPE PB)









K) Tighten the clamp between the connecting pipe and the original system.

L) You can now fully tighten the silencer mounting bolt.

Take the bike for a short ride to ensure it functions as it should. Once the bike and exhaust are cool enough check all nuts and bolts are still secure.













Bike	Honda CMX500 (Rebel)	Part No.	PHA-197
Year	2020-Current	Fit Kit	Z039.10666
Notes	Where not supplied use original fittings	dB Killer	SCEXDBK47 - (TYPE PB)

Estimated Fitting Time: 60 Minutes



Thank you for purchasing your Scorpion Silencer.

Care of your exhaust: Please refrain from cleaning silencer with heavy solvents or abrasives!

Vielen Dank Fur den kauf eines Scorpion Schalldampfers! Pflegehinweis: Bitte verwenden Sie niemals Scheuermittel oder aggressive Reiniger zur Pflege Ihres Auspuffes!

Merci d'avoir choisi un echappement Scorpion.

Entretien de votre silencieux: Ne pas utiliser de solvants ou de produits abrasifs!

Muchas gracias por adquirir un Silencioso Scorpion. Le recomendamos no limpiar el silencioso con productos abrasivos o aquellos que contengan disolventes.

