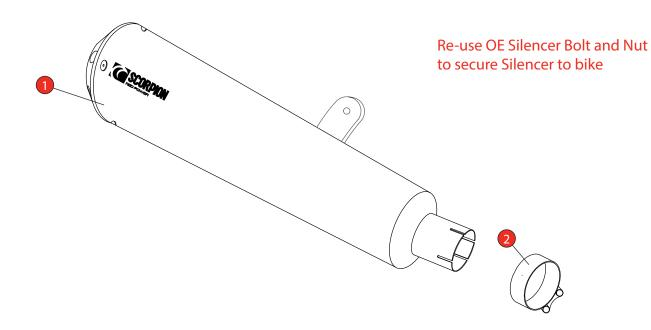






Bike	Royal Enfield Meteor 350	Part No.	PRE-102
Year	2020 - Current	Fit Kit	Z039.10718
Notes	Where not supplied use original fittings. Remove OE Gasket	dB Killer	SCEXDBK48 - (TYPE PC)


Estimated Fitting Time: 15 Minutes



NO.	PART NO.	DESCRIPTION	QTY		
1	PSC513	Red Power Silencer	1		
Fit Ki	Fit Kit - Z039.10718				
2	Z028.10007	40-43mm Clamp	1		

CLASSIFICATION	Closed Circuit Product		
HOMOLOGATED	NO		
DATE	26/09/2022		
ISSUE	00		
AUTHORISED	S Shipley		

**NOTE:** ENSURE SCORPION SYSTEM IS CLEAR OF MOVING PARTS AND ALL ORIGINAL FUNCTIONS WORK CORRECTLY.










Bike	Royal Enfield Meteor 350	Part No.	PRE-102
Year	2020 - Current	Fit Kit	Z039.10718
Notes	Where not supplied use original fittings. Remove OE Gasket	dB Killer	SCEXDBK48 - (TYPE PC)






- A) Start by loosening the clamp between the rear silencer and the connecting pipe.
- B) Loosen and remove the nut on the back of the rear silencer mounting.
- C) Support the weight of the silencer with one hand, then remove the mounting bolt.
- D) Carefully remove the silencer, clamp and gasket from the bike and store in a safe place.
- E) Place the supplied clamp onto the end of the Scorpion silencer.
- F) Slide the Scorpion silencer on to the original connecting pipe and align the mounting bracket with the original mounting point on the frame.
- G) Use the original mounting bolt and nut to secure the Scorpion silencer to the frame. Do this finger tight to begin with, adjust the silencer to the correct position and then fully tighten.
- H) Now tighten the clamp between the silencer and the connecting pipe.
- Take the bike for a short ride to ensure it functions as it should. Once the bike and exhaust are cool enough check all nuts, bolts and clamps are still secure.





























Bike	Royal Enfield Meteor 350	Part No.	PRE-102
Year	2020 - Current	Fit Kit	Z039.10718
Notes	Where not supplied use original fittings. Remove OE Gasket	dB Killer	SCEXDBK48 - (TYPE PC)

Estimated Fitting Time: 15 Minutes



Thank you for purchasing your Scorpion Silencer. Care of your exhaust: Please refrain from cleaning silencer with heavy solvents or abrasives!

Vielen Dank Fur den kauf eines Scorpion Schalldampfers! Pflegehinweis: Bitte verwenden Sie niemals Scheuermittel oder aggressive Reiniger zur Pflege Ihres Auspuffes!

Merci d'avoir choisi un echappement Scorpion.

Entretien de votre silencieux: Ne pas utiliser de solvants ou de produits abrasifs!

Muchas gracias por adquirir un Silencioso Scorpion. Le recomendamos no limpiar el silencioso con productos abrasivos o aquellos que contengan disolventes.

